HC-3120

Linux-Ready Cortex-A8 Industrial 12" HMI Computing

(Hardware) User Guide





Version: 1.0 2017 July

Trademarks

The Artila logo is a registered trademark of Artila Inc. All other trademarks or registered marks in this manual belong to their respective manufacturers.

Disclaimer

Information in this document is subject to change without notice and does not represent a commitment on the part of Artila.

Artila provides this document as is, without warranty of any kind, either expressed or implied, including, but not limited to, its particular purpose. Artila reserves the right to make improvements and/or changes to this manual, or to the products and/or the programs described in this manual, at any time.

Information provided in this manual is intended to be accurate and reliable. However, Artila assumes no responsibility for its use, or for any infringements on the rights of third parties that may result from its use.

This product might include unintentional technical or typographical errors. Changes are periodically made to the information herein to correct such errors, and these changes are incorporated into new editions of the publication.

Document Amendment History

Revision	Date	Remark
V 1.0	2017 July	Initial

Table of Contents

1.	Introduction		
	1.1	Features	5
	1.2	Specification (Hardware)	5
	1.3	Specification (Software)	7
	1.4	Packing List	7
2.	Layout		8
3.	Dimension (unit:mm)		
4.	Panel Mounting (unit:mm)		
5.	Pin Assignment and Definitions		11
	5.1	Power Connector	11
	5.2	CAN Bus	11

1. Introduction

HC-3120 HMI Computing suits for visualization tasks directly on the machine or in the plant. The all-in-one Panel PC devices integrate an ARM_based Linux-ready computing and a capacity touch panel. It convinces through its robustness, performance, and a brilliant display. Various device families fulfill a wide range of requirements in manufacturing and process automation.

1.1 Features

- · Fanless / Rugged Design HMI Computing
- 12" TFT LED backlight LCD display with Projective Capacity Touch
- TI AM3354 Sitara ARM Cortex-A8 32-Bit RISC Processor
- Onboard 256MB DDR3 SDRAM
- Onboard storage eMMC 512MB NAND Flash
- IP65 compliant front panel, resistant to water and dust
- Rich I/O with RS-232, USB, CAN bus and Gigabit LAN
- Easily Panel-mounting, no screw hole needed
- Low power consumption
- +18~+30Vdc wide range input

1.2 Specification (Hardware)

CPU / Memory

- CPU: TI AM3354 Sitara ARM Cortex-A8 32-Bit RISC Processor
- Frequency: 800MHz
- SDRAM: 256MB DDR3, up to 512MB
- Onboard eMMC 512MB NAND Flash

Graphic

- SGX530 3D Graphics Engine
- Industry Standard API Support of Direct3D Mobile, OGL-ES 1.1 / 2.0, OpenVG 1.0, and OpenMax

LCD Display

- Display Size: 12" TFT LCD, 16.2M colors
- Resolution: 800 x 600
- Viewing Angle (H/V°): 89°/89°
- · Luminance (cd/m2): 600
- · Contrast Ratio: 1500:1
- · Backlight: LED
- · Life: 50000hrs

Touchscreen

· Touch Type: Projective Capacity Touch

• Light Transparency: >85% at 550nm wavelength

Controller: USBExplosion-proof

CAN Bus Ports

• Type: 1 x CAN bus 2.0 A/B compliant ports (second is option)

Speed: Up to 1Mbps

USB 2.0 Host Interface

· Host Ports: 2

· Supports 480Mbps hi-speed mode

· Type A USB connector

SD Slot

• SD 2.0 compliant, supports SDHC

• 1 x microSD socket

· Storage capacity: Support Up to 64G

Network

• 2 x Gigabit Ethernet (10/100/1000Mbps)

· Connector: RJ45

Power Requirement

1 x phoenix male 2-pin terminal block

Input Voltage: +24VDC typical (+18Vdc~+30Vdc)

Cable Length Suggestion: 3m (Typical), 12m (Max.)

Power Consumption: 14.4W (+24V/0.6A)

General

Material: Die-casting aluminum (Front bezel), Metal (Case)

• Dimensions (W x H x D): 339 x 270 x 53mm (13.35" x 10.63" x 2.09")

Net Weight: 2.92kg (6.4lb)

· Installation: Panel mount, VESA mount

Operating Temperature: 0~50°C (32~122°F)

Operating Humidity: 25~85% @ 40°C, non-condensing

1.3 Specification (Software)

Operation System Support

- Linux kernel 4.9.x
- Supports bootup from eMMC or SD card
- · Boot Loader: Barebox
- File System: EXT4
- · QT5 library, support 2D / 3D graphics accelerator

Desktop Environment

- LXDE (abbreviation for Lightweight X11 Desktop Environment)
- Support for Firefox / Chromium browser + virtual keyboard

Software Development

- Toolchain: gcc 6.2.0 + glibc 2.24
- Supports in-place C/C++ code compilation

Package Management

- · Support Debian packages (deb format)
- · Support standard apt-get command

Pre-installed Packages

- · SSH terminal server, iptables
- Web server (Nginx)
- PHP / Perl / Python / NodeJS
- FSQLite3
- Busybox / vim / nano / sed
- Webmin
- udev


1.4 Packing List

HC-3120: Linux-ready ARM-based 12" HMI Computing

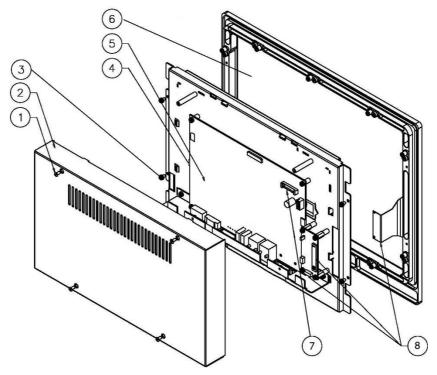
^{*} Artila generally suggests our customers to purchase this item from original manufacturer directly.

2. Layout

(I/O ports)

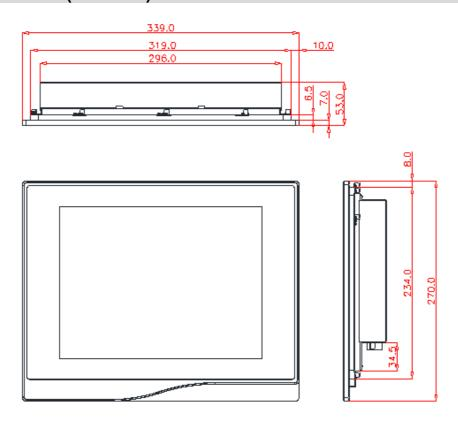


(Key Parts)



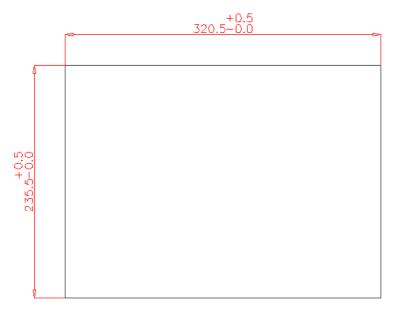
ITEM	DESCRIPTION
1	SCREW M3x6
2	Rear side cover
3	Screw Set M3x6
4	SD Card Socket
5	Main control board
6	Touch / LCD module
7	LCD Cable
8	Touch Controller & Cable

3. Dimension (unit:mm)

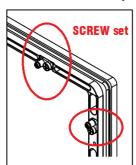


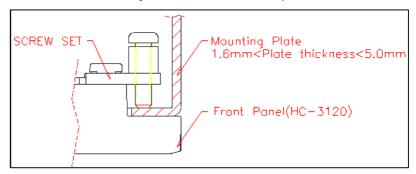
4. Panel Mounting (unit:mm)

Please reserve Panel Mounting Portiforium Dimension: 320.5mm x 235.5mm (12.62in x 9.27in) for HC-3120



Mount HC-3120 by Screw sets that already fixed on the back of panel





by releasing thumb-screw and turn 90deg, then tighten toward the mounting panel.








5. Pin Assignment and Definitions

5.1 Power Connector

Connecting +18~+30VDC power line to the Power in terminal block. Typical input voltage is +24Vdc. If the power is properly supplied, the Power LED will keep solid green color and a beep will be heard.



5.2 CAN Bus

One CAN bus interface provides by HC-3120. Following describes the pin definition:

